

Desiccant Air Treatment Center

GENERAL

The Chemetron® medical desiccant air treatment center is designed to provide medical breathing quality air for hospital and medical institutions. This system meets NFPA 99 requirements for Level 1 breathing air.

AIR PURIFICATION PACKAGE

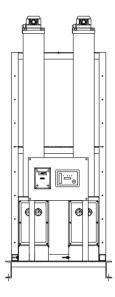
The air purification package shall be sized in conformance with NFPA 99 specifications and consist of the following: dual desiccant air dryers, dual filter and regulator bank with sample ports, dew point and CO monitors with alarms, and all bypass piping. Piping to be brass, stainless, or type K copper, and cleaned for medical air use. All components shall be mounted piped and wired to a common skid.

DESICCANT AIR DRYERS

Each twin-tower desiccant dryer shall be sized for the peak calculated system demand to provide a pressure dew point of zero degrees F. Dryer controls shall include a repressurization cycle to prevent shocking of the desiccant bed prior to switching towers. An integral purge saving control system shall be provided and shall suspend the purge air loss during periods of low demand. When the dryer is in purge control mode, the tower switching valves shall not operate, and only one desiccant tower shall be on-line. Dryers that continue to operate the switching valves on a fixed cycle while in purge control mode shall not be acceptable.

FILTRATION AND PRESSURE REDUCING STATION

The filtration systems shall consist of two stages of filtration, two pressure reducing valves with pressure gauges, a 75 psig final line safety valve, and a sample air port. The first stage of filtration shall include dual .01 micron coalescing pre-filters with element change indicators and automatic condensate drains and installed up-stream of the air dryers. The second stage shall include dual 1 micron particulate filters with element change indicators and installed downstream of the air dryers. A dual set of pressure reducing valves with pressure gauges shall be installed downstream of the final filters and shall be adjusted to an outlet pressure of 55 psig. Each filter/dryer/regulator assembly shall be plumbed with bypass valves to enable service without disrupting air flow to the facility.



DEW POINT MONITOR

The system-integrated hygrometer shall be equipped with an LCD dew point display and high dew point alarm with dry contacts for remote monitoring. The dew point sensor (probe) shall be installed so that the monitored airflow is downstream of the pressure regulator assembly. The sensor shall include an auto calibration feature to ensure the accuracy of the dewpoint measurement.

CARBON MONOXIDE MONITOR

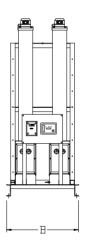
The carbon monoxide (CO) monitor is provided in an enclosure with LCD display of CO concentrations. The monitor shall continuously display the CO content of the discharge air and shall provide audible and visual high CO alarms. High alarm is set at 10 ppm per NFPA 99. Dry contacts are provided for remote monitoring of the high CO alarm.

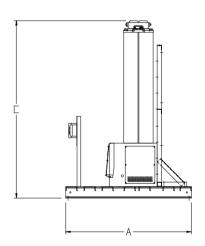
Desiccant Air Treatment Center



| DIMENSIONS | | | | | | |
|------------|-----------|-----------|-----------|--------------|---------------|--|
| MODEL | DIM. A | DIM. B | DIM. C | Inlet x 1 | Outlet x 1 | |
| DATC-1 | 42" | 25" | 24" | 1/4" | 1/4" | |
| DATC-2 | 42" | 25" | 31" | 1/4" | 1/4" | |
| DATC-3 | 42" | 25" | 39" | 1/4" | 1/4" | |
| DATC-4 | 42" | 25" | 49" | 1/4" | 1/4" | |
| DATC-5 | 42" | 25" | 52" | 3/8" | 3/8" | |
| DATC-6 | 42" | 25" | 61" | 3/8" | 3/8" | |
| DATC-7 | 55" | 32" | 65" | 3/4" | 3/4" | |
| DATC-8 | 55" | 32" | 75" | 3/4" | 3/4" | |
| DATC-9 | 55" | 32" | 63" | 1" | 1" | |
| DATC-10 | 55" | 32" | 69" | 1" | 1" | |
| DATC-11 | 55" | 32" | 79" | 1' | 1' | |

| Desiccant Dryer | | | | |
|-----------------|------------------|------------------|--|--|
| MODEL | CFM @ 100 PSI | SYSTEM WEIGHT | | |
| DATC-1 | 6 | 276 | | |
| DATC-2 | 12 | 294 | | |
| DATC-3 | 20 | 310 | | |
| DATC-4 | 30 | 428 | | |
| DATC-5 | 45 | 512 | | |
| DATC-6 | 58 | 600 | | |
| DATC-7 | 72 | 718 | | |
| DATC-8 | 106 | 1,128 | | |
| DATC-9 | 135 | 1,215 | | |
| DATC-10 | 156 | 1,236 | | |
| DATC-11 | 211 | 2,110 | | |





All specifications are nominal and subject to change without notice.

Warranty: See Allied Statement of Warranties for details.

© 2009 Allied Healthcare Products, Inc.®

Construction Customer Service

USA: 800/444-3960 FAX: 314/771-7537

Canada/Mexico: 800/446-0552

FAX: 800/246-6201

International: 314/268-1683

FAX: 314/771-5183



1720 Sublette Avenue St. Louis, MO 63110 USA 314/771-2400 800/444-3954 www.alliedhpi.com

ISO 13485: 2003

Product Specification